

STRADA-SQ-T-DN

Beam for area lighting with shorter illumination distances. Version with location pins. Optimized for CREE XP-E.

TECHNICAL SPECIFICATIONS:

Dimensions 25 + 25 mm

Height 7.9 mm

Fastening glue, pin, screw

Colour clear

Box size 480 x 280 x 300 mm

Box weight 5.7 kg

Quantity in Box 2058 pcs

ROHS compliant yes 1



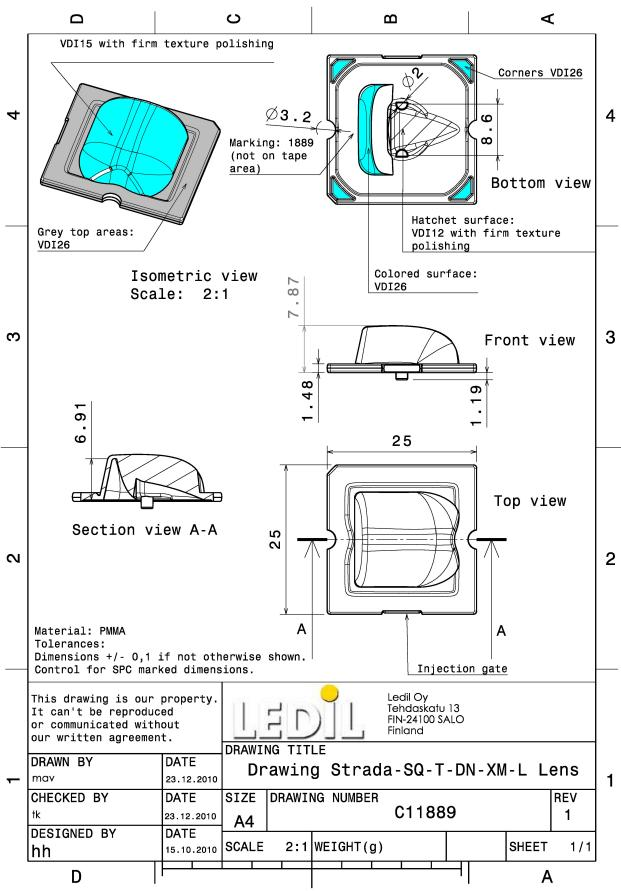
MATERIAL SPECIFICATIONS:

ComponentTypeMaterialColourSTRADA-SQ-T-DNLensPMMAclear



PRODUCT DATASHEET

C11889_STRADA-SQ-T-DN




PHOTOMETRIC DATA (MEASURED):

CREE 💠

LED XM-L

FWHM Asymmetric

Efficiency 92 %
Peak intensity cd/lm
Required components:



CREE ÷

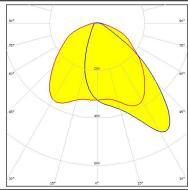
LED XP-G2

FWHM Asymmetric

Efficiency 93 %

Peak intensity 0.600 cd/lm

Required components:



CREE \$

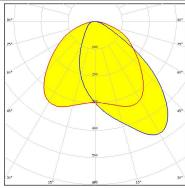
LED XP-L2

FWHM Asymmetric

Efficiency 94 %

Peak intensity 0.500 cd/lm

Required components:



CREE 💠

LED XT-E

FWHM Asymmetric

Efficiency %
Peak intensity cd/lm
Required components:



PHOTOMETRIC DATA (MEASURED):

MUMILEDS

LED LUXEON A FWHM Asymmetric

Efficiency %
Peak intensity cd/lm
Required components:

MUMILEDS

LED LUXEON Rebel ES

FWHM Asymmetric

Efficiency 92 %
Peak intensity cd/lm
Required components:



PHOTOMETRIC DATA (SIMULATED):

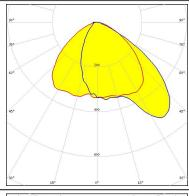
CREE \$

LED XHP35 HD FWHM Asymmetric

Efficiency 94 %

Peak intensity 0.560 cd/lm

Required components:



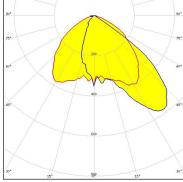
CREE 💠

LED XP-L

FWHM Asymmetric

Efficiency 93 %
Peak intensity cd/lm

Required components:





GENERAL INFORMATION:

NOTE: The typical beam angle will be changed by different color, chip size and chip position tolerance. The typical total beam angle is the full angle measured where the luminous intensity is half of the peak value.

MATERIALS:

As part of our continuous research and improvement processes, and to ensure the best possible quality and availability of our products, LEDiL reserves the right to change material grades without notice.

PRODUCT DATA USER AGREEMENT AND DISCLAIMER:

The measured data in the provided downloadable LEDiL Product Datasheets and Mechanical 2D-Drawings is rounded and provided as reference for planning. LEDiL Oy's optical specifications have been verified by conducting performance testing of the products in accordance with the company's quality system. The reported data are averaged results of multiple measurements with typical variation. LEDiL Oy reserves the right to without prior notification make changes and improvements to its products.

LEDiL Oy assumes neither warranty, nor guarantee nor any other liability of any kind for the contents and correctness of the provided data. The provided data has been generated with highest diligence but the provided data may in reality not represent the complete possible variation range of all intrinsic parameters. Therefore, in certain cases a deviation from the provided data could occur.

LEDiL Oy reserves the right to undertake technical changes of its products without further notification which could lead to changes in the provided data. LEDiL Oy assumes no liability of any kind for the possible deviation from any provided data or any other damage resulting from the usage of the provided data.

The user agrees to this disclaimer and user agreement with the download or usage of the provided files.

LEDIL Oy

Joensuunkatu 13 FI-24240 SALO Finland

LEDiL Inc.

228 West Page Street Suite D Sycamore IL 60178 USA

Local sales and technical support

www.ledil.com/ where_to_buy

Shipping locations

Salo, Finland Hong Kong, China

Distribution Partners

www.ledil.com/ where_to_buy